



Holidays are a well deserved opportunity to relax and rewind by indulging in activities that are pleasurable at the same time educative. It is a sincere request to all to complete holiday assignment on time. Engage yourself whole heartedly as you will learn a lot through it.

HERE ARE FEW TIPS FOR YOU TO FOLLOW:

- Revise the entire syllabus done in the class. Homework should be done on A4 size sheets in your handwriting and maintain a file of it.
- Do any two activities or as mentioned.
- Get up early in the morning and pray.
- Keep your room clean and well organised.
- Assign a permanent place and work time.
- Play indoor games.
- Help your mother, do small household work like dusting, serving water, watering plants and so on.

NOTE:-

METHOD OF SUBMISSION -

1. MAKE A PDF OF YOUR HANDWRITTEN WORK.

2. SEND THE VIDEOS, PHOTOS OR PDF TO THE CONCERED (SUBJECT)

TEACHERS EMAIL ID.





ENGLISH



- 1. Collect at least 10 articles from the newspaper or magazines about Junk food and paste in your scrapbook or file.
- 2. Design a magazine and choose an interesting name for your magazine. Make a colorful cover page which must have an index and magazine should of 9-10 pages. Content in magazine should be any one of the topics given below:
 - Global warming
 - Save earth save life
 - Say no to plastics
- 3. Tongue twisters are great fun. Try learning these tongue twisters and practice saying these as quickly as possible:
 - She sells seashells by the seashore.
 - Can you can a can as a canner can can a can?
 - If a dog chews shoes, whose shoes does he choose?
 - We surely shall see the sun shine soon
 - I saw Susie sitting in a shoe shine shop
- 4. Practice reading with attention to proper pronunciation, punctuation, volume, intonation and the expression. Daily read a book of your choice and write a report of the book read by you. The guideline for writing the report is given below:
 - Name of the book
 - Authors name
 - Major characters(description of each one)
 - Summary of the book/story in your own words
- 5. Design a colorful poster to enhance public awareness about corona virus pandemic on any one of the following types:
 - Stay safe
 - Life during covid-19
 - India fights together





ENGLISH



Activity 1- Prepare a dictionary having minimum five words of each alphabet (new words) with meaning to enhance the vocabulary. Cover it with beautiful cover and put a book mark in it with a moral value written on book mark.

Activity 2- Watch an animated English movie and write about it in 200 words.

OR

Write any one nature based poem and draw a picture.

Activity 3- Pick up you pencil and let your thoughts flow on any one of the following topics in your English notebook: (Paragraph of 60-80 words)

Activity 4- How would I like to see the world around me after this pandemic is over?

Activity 5- Character Enactment

What you have to do –

- Choose a character from the story **NATIVE WISDOM** (English book L-3).
- Choose a long dialogue.
- Memorize the dialogue.
- Perform the dialogue with emotions.
- Make a video of yourself performing the dialogue.
- The performance should be 60 90 seconds long



HOLIDAYS HOMEWORK (2021-22)

CLASS:-V

SST

Activity 1- Make a paper bag and write a meaningful message of your choice on it to spread awareness to save the environment.

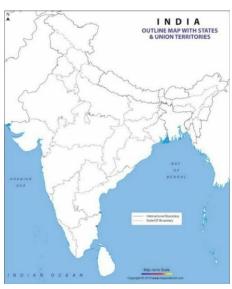
Activity 2- Prepare a model of major landforms by using clay and sand. Example is shown.



Activity 3- Collect pictures of the dresses worn by the people living in mountains, plains, and deserts. Paste these pictures and write 2-3 sentences about each dress.

Activity 4- Observe the given Political map of India and do the following activities.

- a) Mark all the states of India.
- b) Mark India's neighbouring countries



Activity 5- Design a colorful and informative E-poster on the lifestyle and culture of the people of Jammu & Kashmir.





SCIENCE

Activity 1- If you could speak to trees, what do you think they would say?

OR

Imagine if you asked trees a question, "How can I save the Earth?", what would they reply?

Activity 2- Plantanus Orientalis is the state tree of Jammu & Kashmir also known as Chinar. Search from Google & gather information about the tree.

- Its height
- Lifespan of tree

- Number of Chinar trees in J&K
- Temperature required by a tree to grow

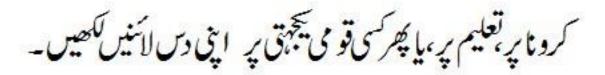
Activity 3- Let the creative juices flow!

- a) Best out of waste- Using plastic bottles make planters or pen stand. You can create a multipurpose box too. Share your pictures.
- b) Love Thy Nature- Take an old plastic bottle. Sow some seeds available in the kitchen such as coriander seeds or kidney beans. Water it every day. Write your observations.

URDU

Choose one of the following to make a couplet:-

- Corona
- National Integration
- Education





HOLIDAYS HOMEWORK (2021-22)

CLASS:-V

HINDI

- सभी ऋतुओं के चित्र चिपकाओ और किसी एक ऋतु पर आधारित कोई कविता लिखिए।
- 2. भारतीय समाज में व्याप्त कुछ पुराने अंधविश्वासों की सूची बनाओ और उनकी सचित्र प्रस्तुति करो।
- 3. गौतम बुध का एक स्केच बनाओ और उनके बचपन की किसी एक रोचक घटना का वर्णन करो।
- 4. हिंदी पाठमाला:- पाठ 4 और 5 पढ़िए और शब्द अर्थ याद कीजिए।

Extra Work

- a) पाठ 15 शब्द सागर पर्यायवाची शब्द 1 से 25 तक याद करें।
- b) विलोम शब्द 1 से 25 तक याद करें।
- c) अनेकार्थी शब्द] से]] तक याद करें।
- d) वाक्यांशों के लिए एक शब्द 1 से 18 तक याद करें।
- e) समश्रुति भिन्नार्थक शब्द 1 से 15 तक याद करें।
- f) पाठ 16 मुहावरे और लोकोक्तियां मुहावरे एक से 26 तक याद करें।
- g) लोकोक्तियां 1 से 10 तक याद कर

DOGRI

- इक चार्ट उप्पर जम्मू शैहरा दे प्रमुख मंदरेंदाइक कोलाज़ बनाओ।
- 2. जम्मू शैहरा दे मुक्ख घुमने आह्ले शैल-शैल थाहरें दे नांऽ लिखो तेउं दे उप्परचार -पंज पंक्तियाँ भी लिखो।
- 3. इक A4 शीट उप्पर डोगरें दे खान-पीन दी चीजें दी इक सूची बनाओ ते फोटो भी चिपकाओ।

Extra Work

अपनी डोगरी कताब दे पाठ-4 ते 5 गी शैल चाल्ली पढ़ो।





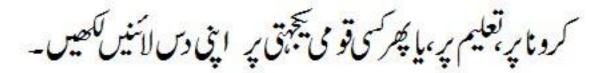
MUSIC

Attempt any 3 of your choice

- 1. Draw Keypad (Keyboard)
 - a. Practice "Alankar" 1,2,3,4 on keyboard drawn above
- 2. Write 5 points each about 2 musical instruments
- 3. Sing a song or play an instrument, record a video and send
- 4. Write one English Prayer Song
- 5. Write 1 Patriotic Song

URDU

Make your own couplet on Corona, National Integration or Education



ART

Art-Landscape with poster colour (size½chartpaper). Craft-Wall hanging





COMPUTER

A. Tick () the correct options.

- 1. A separate viewing area on the computer that displays its contents is called:
 - Windows
 - Window
 - Desktop
- 2. Which of the following enlarges a window up to its standard size?
 - Maximize
 - Enlarge
 - Minimize
- 3. Cascading windows are also called:
 - Overlaid windows
 - Overlap windows
 - Overflow windows
- 4. To open the File Explorer, click ______
 - Start>Windows System>File Explorer
 - File Explorer>Start
 - Start>All apps>File Explorer
- 5. Which of the following can hold files, applications and subfolders?
 - File
 - Application
 - Folder

B. Fill in the blanks.

1.	A	_is an object that contains information in it.
2.	The	holds deleted files and folders.
3.	The	is a keyboard shortcut to rename a file.
4.	A folder with	in a folder is called a
5.	The	is a keyboard shortcut to close a window.

C. State 'True' or 'False'.

- 1. The permanently deleted files cannot be recovered.
- 2. The 'Move to' option allows you to move selected files and folders.
- 3. A folder can contain only two subfolders and files.
- 4. A file must have extension.
- 5. On pressing shift key, you can select adjacent folders.





D. Match the following columns:

COLUMN A COLUMN B

1. Ctrl + Shift + N To cut an item

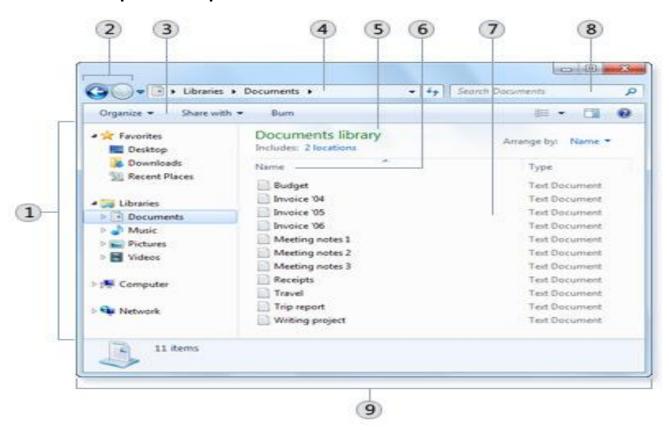
2. Shift + Delete To copy an item

3. Alt + F4 To create a new folder

4. Ctrl + C To delete selected items permanently

5. Ctrl + X To close the current window

E. Label all the parts of explorer window:



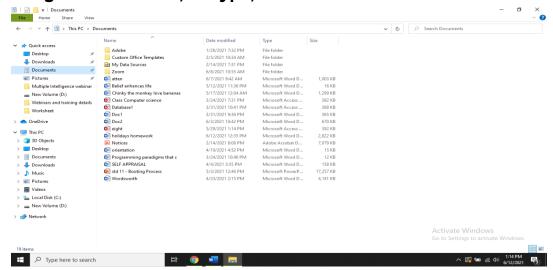




F. Complete the following table by using the File Extension Info website: https://fileinfo.com/filetypes/common

S.No.	Extension	File Type
1	.docx	
2	.ppt	
3	.pptx	
4	.pps	
5	.pdf	
6	.xls	
7	.dot	
8	.exe	
9	.mp3	
11	.png	
12	.avi	

F. Look at the image given below where all the files and folder are displayed. You need to complete the table (1 TO 20) by filling in all the details e.g. Name of a file, its type, size and extension.







S.No.	Name	Туре	Size	Extension

Which file has the biggest size?					
Write down its type					
Which file has the smallest size?					
Write down its type					

G. Perfection Through Practice:

- 1. Create a folder named 'Holidays' on the desktop of your computer.
- 2. Open Windows Explorer. Move some files from the D: or E: drive of your computer to Holidays folder.
- 3. Sort the files of this folder by their size, in descending order.
- 4. Create a word file containing explanation of wildcard characters and save in this folder.
- 5. Make use of wildcard characters and find all the files having an extension .docx.

Paste screenshots of your work



HOLIDAYS HOMEWORK (2021-22)

CLASS:-V

MATHS

- 1. Write the first three multiples of the given numbers.
 - a. 4
 - b. 7
 - c. 13
- 2. Find the prime factor of 84.
- 3. Find the number:
 - a. A multiple of 7 which lies between 30 and 40.
 - b. A multiple of 5 and 2 which is 2 more than the third multiple of 6.
 - c. A multiple of 3 and 5 greater than 42 but less than 47.
 - d. 2 digit prime number less than 47. The product of my digits is 21.
 - e. Multiple of 3 but not of 6 and 9 greater than 22 but less than 37.
 - f. Two digit odd composite number. Sum of my digits is 12 and I am greater than 89.
- 4. Fill in the blanks:
 - a. $3 \times 5 = 15$. Here 3 and 5 are of 15.
 - b. $6 \times 7 = 42$. Here 42 is the of 6 and 7.
 - c. The numbers with only 2 factors are called numbers.
 - d. The HCF of co-prime number is
 - e. A number can have multiples.
 - f. LCM of two co-prime numbers is their
 - g. HCF of two or more numbers always their LCM.
- 5. Find the HCF of the given numbers.
 - a. 15 and 20
 - b. 24, 36 and 42
 - c. 36 and 170
 - d. 90, 108 and 126
- 6. Write the prime numbers between 11-30.
- 7. Find the common multiples of 2, 8 and 12.
- 8. Check the divisibility of given numbers.
 - a. 86, 190 by 3
 - b. 47, 815 by 3
 - c. 2, 37, 405 by 11
 - d. 81, 620 by 4
- 9. Find the LCM of the given numbers.
 - a. 42 and 84
 - b. 55 and 105





- c. 32 and 124
- d. 35, 25 and 15
- e. 80, 140 and 200
- 10. The LCM of 25 and 65 is 325. Find their HCF.
- 11. The LCM of two numbers is 1344 and their HCF is 4. If one of the numbers is 84, find the other number.
- 12. Sam visits the library every fourth day and Ron every sixth day. Find out days on which both meet in the library.